

FOGO - collected fortnightly (alternating) FOOD ORGANICS GARDEN ORGANICS

Green bin tips

- Place these items loose in the bin and do not compact as the bin may not empty.
- ✓ Lawn clippings are less likely to stick to the bottom of your bin, if you line it with leaves.
- Strictly no plastics or other household rubbish in this bin as it will reduce the ability of this material to be used for compost.
- ✗ Do not place rubbish, rocks, stumps, plastic shopping bags, plastics, bricks, building material, nappies, car parts, glass or scrap metal in your green bin.



IF IN DOUBT PUT IT IN YOUR RED BIN OR TAKE TO A WASTE FACILITY





Plastics or glass



Nappies, wipes and sanitary products



Recyclables or rubbish



Stumps, large branches, timber or garden stakes



Garden pots, tools or equipment

Recycling - collected fortnightly (alternating)

Yellow bin tips Remember! No plastic bags or soft plastics of any kind in the recycling bin.

- Please empty contents and rinse out.
- Always use your own re-useable coffee cup, not take away cups.
- Put plastics with recycle triangle numbered 1, 2 or 5 in this bin.







- Polystyrene belongs in the Red lidded Landfill bin
- Do not place plastic with the recycle triangle numbered 3, 4, 6, or 7.









Do not place light globes or waxed cardboard in your yellow bin.

PLEASE NO BAGS OR BAGGED ITEMS IN THIS BIN





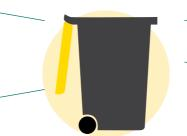


Plastic bottles with the lids removed





(Lids go in red bin)





Plastic Milk bottles



foil trays







Paper and flattened cardboard boxes







Rigid plastics, biscuit trays, margarine tubs and ice-cream tubs

IF IN DOUBT PUT IT IN YOUR RED BIN OR TAKE TO A WASTE FACILITY





Soiled food wrap and all forms of polystyrene



Long-life/Tetra Pak cartons and coffee cups





e-waste - electronics, phones or DVDs (take to a waste facility)

Glass - collected every four weeks

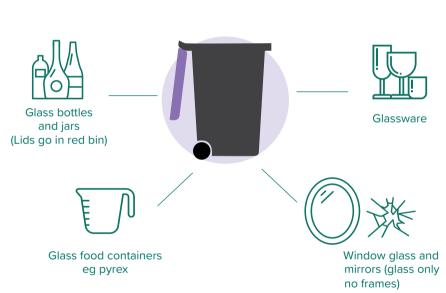
Purple bin tips

- ✓ Please empty contents and rinse out.
- X No bottles with cigarette butts.
- **X** Broken glass must not be wrapped.

Do not place hazardous waste, light bulbs, laboratory equipment, televisions, computers, cathode ray tubes, porcelain products, cook tops, automobile and vehicle glass including windscreens, and fluorescent tubes in your purple bin.

PLEASE NO BAGS OR BAGGED ITEMS IN THIS BIN





IF IN DOUBT PUT IT IN YOUR RED BIN OR TAKE TO A WASTE FACILITY





Strictly no plastics including lids



e-waste – electronics, light bulbs (take to a waste facility)



Recyclables or rubbish



Drink cartons, paper or cardboard



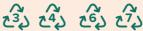
Food or garden waste

Landfill - collected weekly

Red bin tips

- ✓ ALL plastic bags and soft plastics.
- ✓ Place all rubbish in this bin in a bag or container to reduce the chance of waste blowing out during collection.
- ✓ Take other items and larger items to a waste facility.

✓ Place plastic with the recycle triangle numbered 3, 4, 6 or 7 in this bin.















Plastic bags and other plastics (including cling film and soft plastic packaging) that are not marked recyclable 1, 2 or 5





Wrapped nappies sanitary items and wipes





Food or garden



Glassware, light bulbs or



Plastics that contain the 1, 2 or 5 recycling symbol

Cigarette butts



Hazardous or chemical waste



Large amounts of timber, no bricks or rubble



FOGO caddy







Coffee grounds, tea bags



Meat, prawn shells, fish scales



Food scraps, dairy products



Tissues, paper towels



Egg shells, hair, feathers





Plastic supermarket or non-compostable bags

FOGO caddy tips

- Only use green compostable bag liners in your FOGO caddy (these are supplied by Council).
- Green compostable bag liners are derived from corn and will break down in a composting environment.

Kitchen caddy contents must be emptied into your green FOGO bin.









FOGO

Recycling

Glass

Landfill

